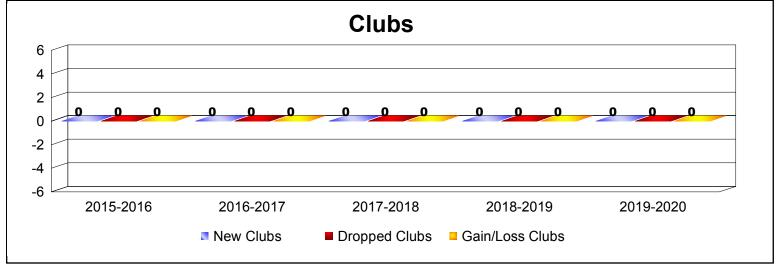
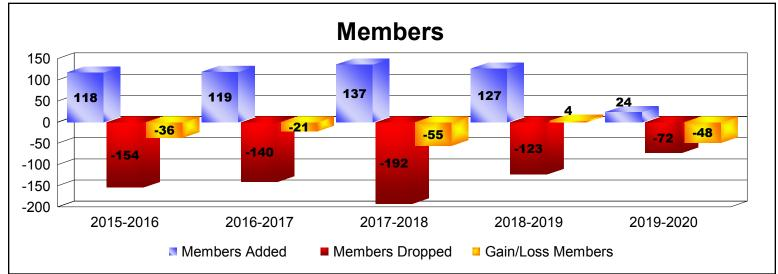
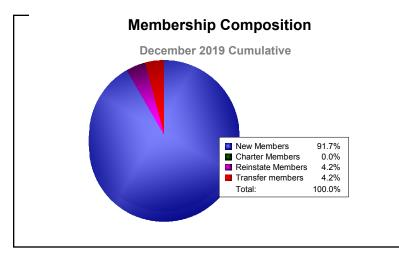
District 104 C

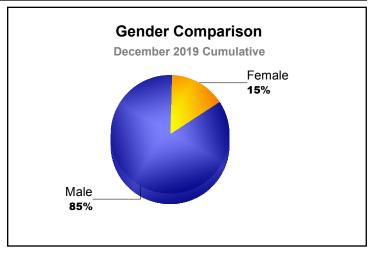
As of December 2019 Cumulative

Year	New Clubs	Dropped Clubs	Gain/ Loss Clubs	New Members	Charter Members	Reinstate Members	Transfer Members	Total Member Added	Total Members Dropped	Gain/ Loss Members
2015-2016	0	0	0	112	0	3	3	118	-154	-36
2016-2017	0	0	0	111	0	5	3	119	-140	-21
2017-2018	0	0	0	110	0	8	19	137	-192	-55
2018-2019	0	0	0	106	2	3	16	127	-123	4
2019-2020	0	0	0	22	0	1	1	24	-72	-48
Average	0	0	0	92	0	4	8	105	-136	-31









MBR0065 Page 1 of 1 1/6/2020 4:35:02AM